

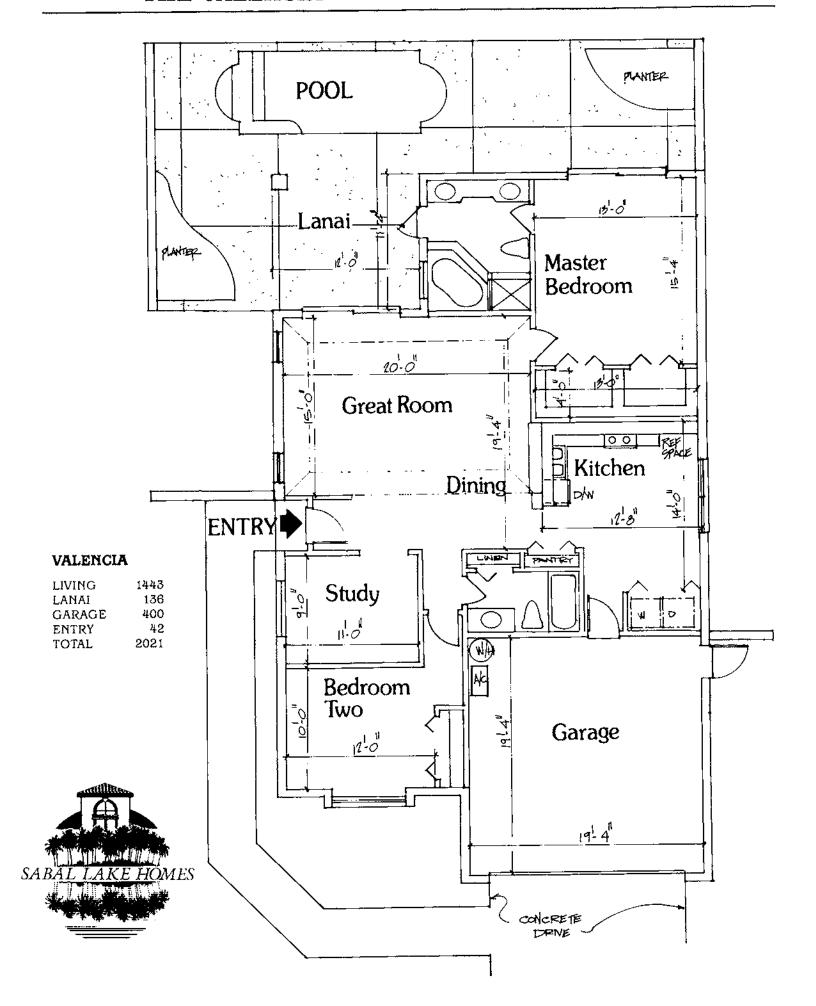
Floor Plans

These floor plans have been assembled as a resource for you. They may not be inclusive of every home in the community.

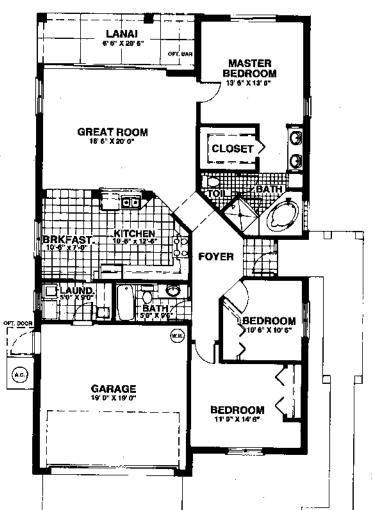
Please note that over time, owners may make modifications to spaces that may not be captured in these original floor plans.

Renderings are not a guarantee of space measurement. Interested parties should verify through their own secured services.





SABALLAKE • T H E M A R T I N I Q U E

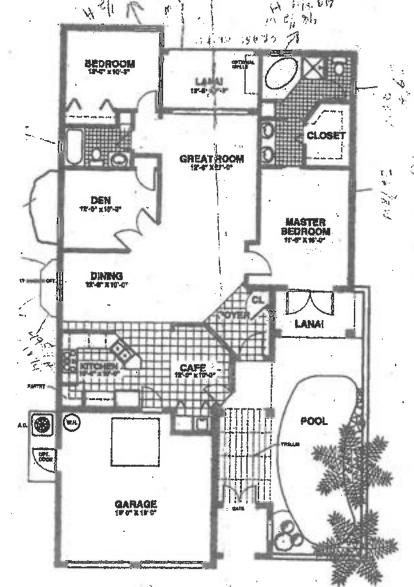


THE MARTINIQUE

Living Area 1,500 Sq. Ft. Garage 387 Sq. Ft. Lanai 146 Sq. Ft. Total 2,033 Sq. Ft.

SABAL LAKE
A Granite Development, L.C. Community

LLAKE SELONA

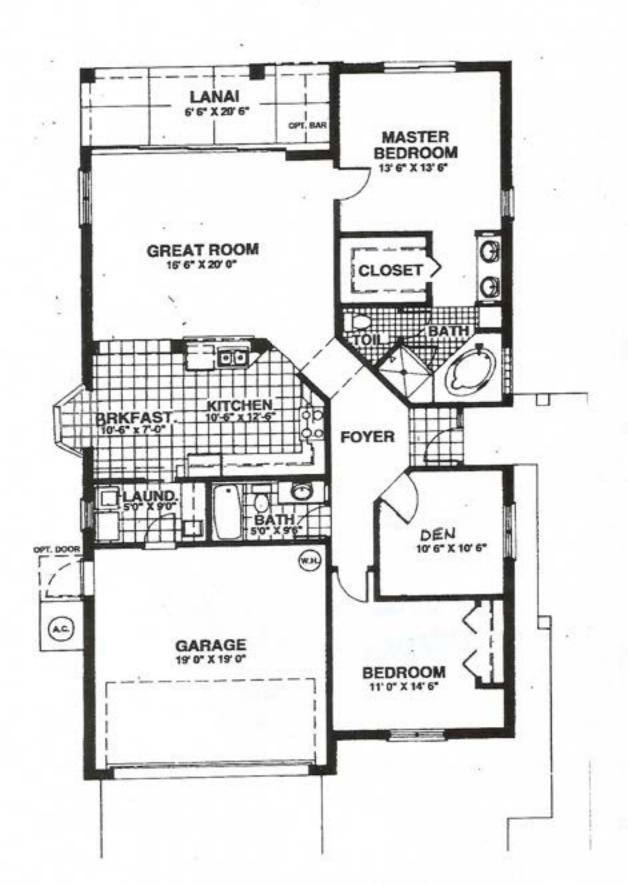


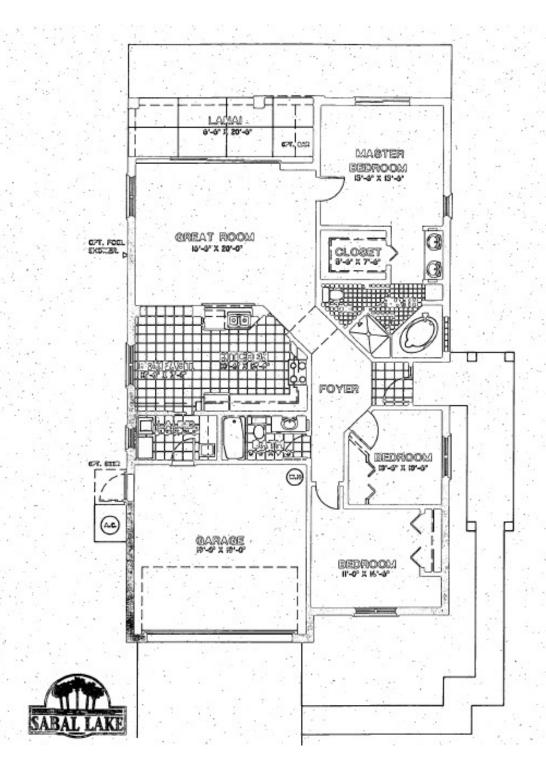
THE BARCELONA

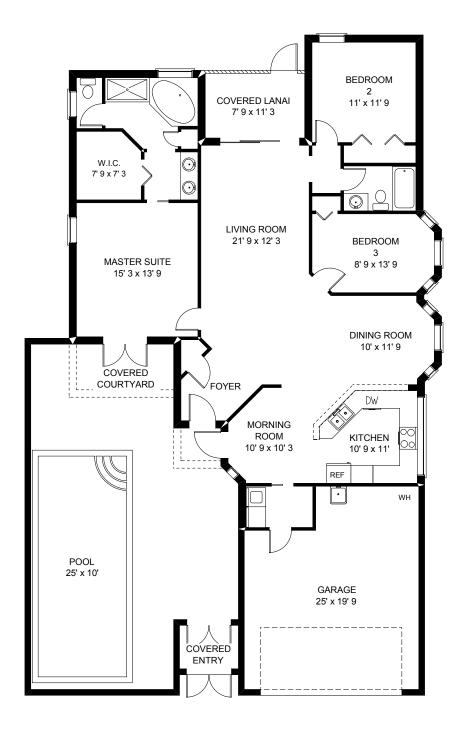
Living Area	1,528 Sq. Ft.
Garage	390 Sq. Ft.
Lanai	171 Sq. Ft.
Porch	65 Sq. Ft.
Total	2,154 Sq. Ft.

SABALLAKE
A Granite Development, L.C. Community

1. 16 4

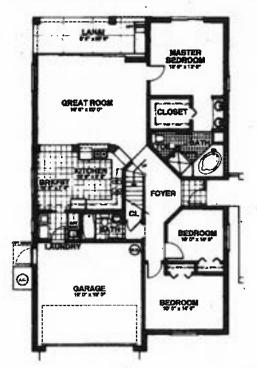


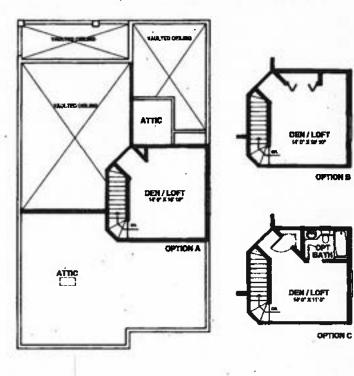




TOTAL UNDER AIR	1704 sq. ft.
Garage	455 sq. ft.
Covered Entry	45 sq. ft.
Covered Lanai	86 sq. ft.
Covered Courtyard	94 sq. ft.
TOTAL UNDER ROOF	2384 sq. ft.
Courtyard/Pool	726 sq. ft.
	····
TOTAL AREA	3110 sq. ft.

SABALLAKE • THE PALENCIA





THE PALENCIA

1,749 Sq Ft under Air 2,677 Total Sq Ft

out notice.

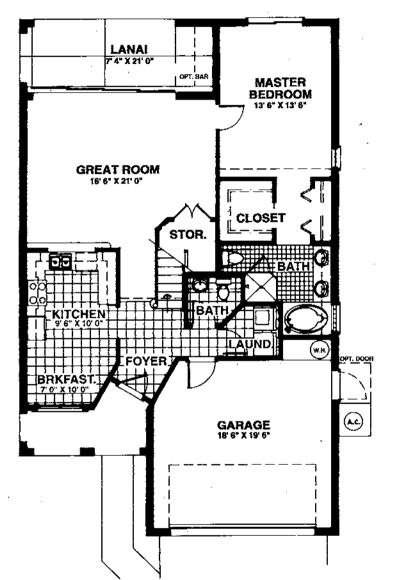
A Granite Development, L.C. Community

128 Lady Palm Drive • Naples, FL 33942 (813) 353-4600

Plans subject to engineering and architectural changes without notice. All dimensions and specifications are approximate

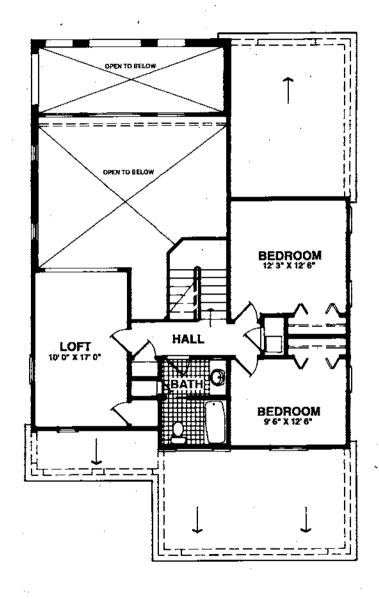
THE SABAL LAKE

SABAL LAKE • THE BORDEAUX



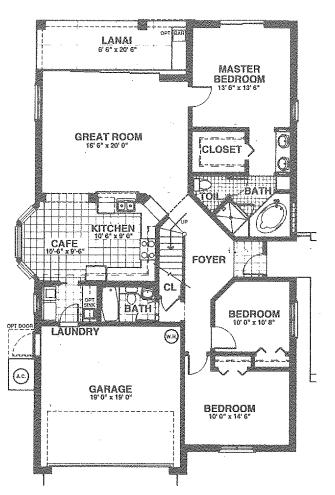
THE BORDEAUX

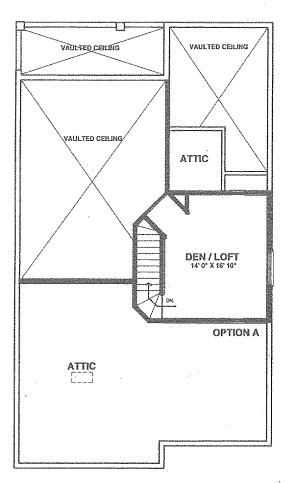
I HE DURDEAUA		
Living Area	1,191 Sq. Ft.	
2nd Floor	700 Sq. Ft.	
Garage	407 Sq. Ft.	
Lanai	170 Sq. Ft.	
Porch	82 Sq. Ft.	
Total	2,550 Sq. Ft.	

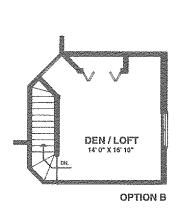


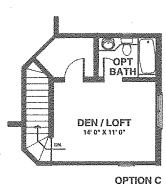
SABAL LAKE A Granite Development, L.C. Community

SABALLAKE . THE PALENCIA









THE PALENCIA

A - A - A - A - A - A - A - A - A - A -	The section of
Living Area	1,505 Sq. Ft.
2nd Floor	244 Sq. Ft.
Garage	387 Sq. Ft.
Lanai	146 Sq. Ft.
Porch	<u>65 Sq. Ft.</u>
Total	2,347 Sq. Ft.

